ADVANCED SAW FILTER TECHNOLOGY





APITech provides cutting edge SAW technology for today's military and commercial markets. These SAW filters, in frequencies from 20 MHz to 2600 MHz, offer many outstanding features.











Advanced SAW Filter Technology

Covering frequencies from 20MHz to 2600MHz

With over 750 datasheets on APITech's Amplifiers, Mixers, Oscillators & Control Products, this CD also offers the industry's best manufacturer's cross reference. The System Simulator lets you optimize your design by viewing an individual component's contribution to overall system performance. You can also quickly evaluate trade-offs in component selection and their impact on system performance (e.g. Gain, Noise, P1dB, IP3, Dynamic Range, etc.)

APITech provides cutting edge SAW technology for today's military and commercial markets. These SAW filters, in frequencies from 20 MHz to 2600 MHz, offer many outstanding features including:

- · Loss less than 2 dB
- Fractional Bandwidths from 0.04% to 60%
- Shape factors below 1.10:1
- Hermetically Sealed Packages



APITech SAW Filter Fabrication



During the DC sputter process, each wafer is individually rotated to ensure the best uniformity of the deposited metal. Our system has multiple sputter targets that allow us to provide a variety of metal alloys that can be chosen to suit the filter performance requirement.

Precision Photoresist Distribution Statistical Process Control is a vital part of all fabrication processes. During our Photoresist application, nine post coat measurements are taken in order to insure

High Frequency Lithography

consistency and uniformity.

Modern stepper imaging technology enables smaller geometries and uniform finger widths as small as 0.35 microns leading to superior insertion loss and higher frequencies up to 2600 MHz.

Automated Developer Application Having state-of-the-art equipment provides maximum production output paving the way for industry leading delivery times.

100% Testing

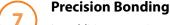
APITech performs 100% on wafer probe testing for every SAW die. This extra step provides superior yield rates and eliminates time wasting rework effort.

An important step in minimizing bulk modes while at the same time improving spurious rejection is 100% backside particle impingement. This automated process isolates the traveling wave, further enhancing rejection and lowering loss.

Backside Planar Etching







In addition to using Gold wires on all ball bonds, APITech incorporates a silicon based thermo-set resin, which further dampens stray acoustic energy and reduces signal distortion in the passband.

100% Pre-Aging

APITech ensures that 100% of its SAW filters are pre-aged at 100°C. This critical stabilization step locks in the center frequency performance to within 0.0005% of the desired value.

Hermetic Sealing

APITech sealing methods include seam sealing which provides a very reliable hermetic seal, while maintaining a stable environment for the package and its sensitive contents. Hermetic seam sealing also maintains environmental integrity to pass the rigors of MIL-STD-883 Method 1014 Conditions A & C for both gross and fine leak detection.

Final Testing

Automated test equipment driven by in-house developed software electrically tests each SAW filter for critical parame-ters including center frequency, insertion loss, bandwidth, and rejection.

Advanced SAW Filter Technology

APITech subjects the highest quality control standards to every aspect of production from initial design through the entire manufacturing process. Our Quality Assurance Department maintains tight control of all processes in our ISO 9001 certified facility including both material and screening standards, strict lot traceability, and continuous monitoring over all parameters critical to product quality and development.

AS9100 (Aerospace) Certification

Whether the application is military or commercial, our AS9100-B Certification requires exacting process control standards on all filters.

SPC for Critical Processes


Maintaining control of key processes results in high yields of reliable products. Our careful attention to SPC data for wirebonding, bond pulls, shear strength, and shear rates leads to exceptional quality and reliability.

Meticulous Documentation Methods

All products have complete traceability right down to the components' lot numbers. Whether the application is Military or Commercial, thorough record keeping assures our customers get complete satisfaction in all aspects of quality control.

APITech Offers a High Level of Screening Including:

- · Certified to ISO 9001 and AS9100
- Quality control system compliant to MIL-I-45208 and MIL-Q-9858
- ANSI/Z540-1-1994 compliant calibration
- Screening available to the test methods of MIL-STD-883, MIL-STD-202 and MIL-STD-810













SAW Filter Guide

GPS Bands								
Part Number	Center Frequency (MHz)	Bandwidth (MHz)	Insertion Loss (dB)	Package Size (mm)	Package Type			
SF1227BA02649S	1227.00	20	1.3	3.0 x 3.0	Ceramic LCC			
SF1227BA02651S	1227.00	20	0.8	3.0 x 3.0	Ceramic LCC			
SF1227BA02677S	1227.00	40	1.3	3.0 x 3.0	Ceramic LCC			
SF1575BA02505S	1575.00	2.4	1.3	3.0 x 3.0	Ceramic LCC			
SF1575DL03104S	1575.00	20	19.3	5.0 x 5.0	Ceramic LCC			
SF1575BA02506S	1575.40	55	1.5	2.5 x 2.0	Ceramic LCC			
SF1575BA02634S	1575.42	35	1.7	1.4 X 1.1	Ceramic LCC			
SF1575BA02532S	1575.42	35	2.7	2.5 x 2.0	Ceramic LCC			
SF1575BA02627S	1575.42	43	1.2	1.4 x 1.1	Ceramic LCC			
SF1575BA02534S	1575.42	50	1.5	2.0 X 1.6	Ceramic LCC			

CDMA Bands									
Part Number	Center Frequency (MHz)	Bandwidth (MHz)	Insertion Loss (dB)	Package Size (mm)	Package Type				
SF0836BA02527S	836.5	25	2.1	3.0 x 3.0	Ceramic LCC				
SF0836BA02513S	836.5	35	2.5	3.0 x 3.0	Ceramic LCC				
SF0850DL01825T	850	80	24	22.1 x 12.7	DIP				
SF0864BA02510S	864	3	2.8	3.8 x 3.8	Ceramic LCC				
SF0864BA02511S	864	3	4.0	3.0 x 3.0	Ceramic LCC				
SF0866BA02621S	866	19	2.7	3.0 x 3.0	Ceramic LCC				
SF0868BA02655S	868	1.6	3.4	3.8 x 3.8	Ceramic LCC				
SF0868BA02512S	868	12	3.8	3.8 x 3.8	Ceramic LCC				
SF0869BA02618S	869	2	3	3.0 x 3.0	Ceramic LCC				
SF0869BA02503S	869	2	3.0	3.8 x 3.8	Ceramic LCC				
SF0869BA02656S	869	6	5.9	3.0 x 3.0	Ceramic LCC				
SF0869BA02588S	869	11	2.8	3.0 x 3.0	Ceramic LCC				
SF0869BA02504S	869	12	3.0	3.0 x 3.0	Ceramic LCC				
SF0869BA02630S	869	12.5	2.6	3.8 x 3.8	Ceramic LCC				
SF0881DL02211S	881.5	25	21.2	13.3 x 6.5	Ceramic LCC				
SF0881BA02514S	881.5	33	3.0	3.0 x 3.0	Ceramic LCC				
SF0898BA02546S	897.5	40	2.1	3.0 x 3.0	Ceramic LCC				





Low Loss Designs								
Part Number	Center Frequency (MHz)	Bandwidth (MHz)	Insertion Loss (dB)	Package Size (mm)	Package Type			
SF0433BA02629S	433	20	1.4	3.8 x 3.8	Ceramic LCC			
SF0434BA02617S	433.92	2	2	3.0 x 3.0	Ceramic LCC			
SF0434BA02587S	433.92	7	1.9	3.8 x 3.8	Ceramic LCC			
SF0455BA03134S	455	30	2.2	5.0 x 5.0	Ceramic LCC			
SF0836BA02527S	836.5	25	2.1	3.0 x 3.0	Ceramic LCC			
SF0898BA02546S	897.5	40	2.1	3.0 x 3.0	Ceramic LCC			
SF0915BA02531S	915	26	2.2	2.5 x 2.0	Ceramic LCC			
SF0948BA02589S	947.5	25	2.4	3.0 x 3.0	Ceramic LCC			
SF1575BA02505S	1575	2.4	1.3	3.0 x 3.0	Ceramic LCC			
SF1575BA02506S	1575.4	55	1.5	2.5 x 2.0	Ceramic LCC			
SF1575BA02634S	1575.42	35	1.7	1.4 X 1.1	Ceramic LCC			
SF1575BA02627S	1575.42	43	1.2	1.4 x 1.1	Ceramic LCC			
SF1575BA02534S	1575.42	50	1.5	2.0 X 1.6	Ceramic LCC			
SF1843BA02675S	1842.5	75	2.2	3.0 x 3.0	Ceramic LCC			
SF1843BA02590S	1842.5	75	2.2	3.0 x 3.0	Ceramic LCC			
SF1843BA02598S	1842.5	75	2.2	3.0 x 3.0	Ceramic LCC			
SF1960BA02525S	1960	60	2.3	3.0 x 3.0	Ceramic LCC			
SF2133BA02661S	2132.5	45	2.4	3.0 x 3.0	Ceramic LCC			
SF2442BA02648S	2441.8	120.5	2.1	3.0 x 3.0	Ceramic LCC			

BTS Bands							
Part Number	Center Frequency (MHz)	Bandwidth (MHz)	Insertion Loss (dB)	Package Size (mm)	Package Type		
SF1843BA02675S	1842.5	75	2.2	3.0 x 3.0	Ceramic LCC		
SF1843BA02590S	1842.5	75	2.2	3.0 x 3.0	Ceramic LCC		
SF1843BA02598S	1842.5	75	2.2	3.0 x 3.0	Ceramic LCC		
SF1843BA02542S	1842.5	75	2.9	2.5 x 2.0	Ceramic LCC		











VSB Bands									
Part Number	Center Frequency (MHz)	Bandwidth (MHz)	Insertion Loss (dB)	Package Size (mm)	Package Type				
SF0035BA01847T	35.375	6.85	27	38.7 x 25.7	DIP				
SF0036BA00642T	35.6	7.4	28	35.1 x 20.6	DIP				
SF0036BA02217T	35.7	7.4	34	35.1 x 20.6	DIP				
SF0036BA11033T	36	5.75	27.5	35.1 x 20.6	DIP				
SF0036BA01000T	36	6.55	28	35.1 x 20.6	DIP				
SF0036BA02602S	36.125	8	20.3	14.8 x 5.8	SIP				
SF0036BA11932S	36.15	8	22.0	24.7 x 9.0	Ceramic LCC				
SF0036BA00628T	36.23	7.96	28	35.1 x 20.6	DIP				
SF0036BA01072T	36.33	6.8	29.5	35.1 x 20.6	DIP				
SF0036BA01967T	36.7	5.75	27	38.7 x 25.7	DIP				
SF0036BA01867T	36.7	5.75	30	38.7 x 25.7	DIP				
SF0036BA01866T	36.75	5.75	29	38.7 x 25.7	DIP				
SF0036BA01033T	36.83	5.82	27.5	35.1 x 20.6	DIP				
SF0038BA01943T	38	6	23	35.1 x 20.6	DIP				
SF0044BA01382T	43.7	5.6	22	38.7 x 25.7	DIP				
SF0043BA02523T	43.75	6	15.0	13.7 x 4.8	SIP				
SF0044BA01860T	43.85	5.35	28	38.7 x 25.7	DIP				
SF0044CD02283T	44	1.3	18.2	27.2 x 12.7	DIP				
SF0044BA02640S	44	3.4	14	13.3 x 6.5	Ceramic LCC				
SF0044BA01979T	44	4.93	27	35.1 x 20.6	DIP				
SF0044BA01470T	44	5.2	28.5	38.7 x 25.7	DIP				
SF0044BA03190S	44	5.4	22.4	24.7 x 9.0	Ceramic LCC				
SF0044BA21930T	44	6	21.5	35.1 x 20.6	DIP				
SF0044BA01930S	44	6	21.5	24.7 x 9.0	Ceramic LCC				
SF0044BA01081T	44	6	28.5	35.1 x 20.6	DIP				
SF0044BA02641S	44	6.5	11.5	13.3 x 6.5	Ceramic LCC				
SF0044BA01931S	44	8	25.0	24.7 x 9.0	Ceramic LCC				
SF0044BA01800T	44.05	5	29	38.7 x 25.7	DIP				
SF0044BA01954T	44.1	10	26.5	38.7 x 25.7	DIP				
SF0048BA02645S	48	3.5	12.5	13.3 x 6.5	Ceramic LCC				
SF0048BA02455S	48	8	20.8	24.7 x 9.0	Ceramic LCC				
SF0048BA02644S	48	10	13.5	13.3 x 6.5	Ceramic LCC				

Superior Group Delay Performance

Ultra-Flat Group Delay is critical in eliminating linear distortion, a leading cause of interference to digitally modulated signals. Our proprietary design technologies provide superior Group Delay Performance as low as 8 ns.







SAW Filter Selection Guide								
Part Number	Center Frequency (MHz)	Bandwidth (MHz)	Insertion Loss (dB)	Package Size (mm)	Package Type			
SF0035BA01847T	35.375	6.85	27	38.7 x 25.7	DIP			
SF0036BA00642T	35.6	7.4	28	35.1 x 20.6	DIP			
SF0036BA02217T	35.7	7.4	34	35.1 x 20.6	DIP			
SF0036BA11033T	36	5.75	27.5	35.1 x 20.6	DIP			
SF0036BA01000T	36	6.55	28	35.1 x 20.6	DIP			
SF0036BA02602S	36.125	8	20.3	14.8 x 5.8	SIP			
SF0036BA11932S	36.15	8	22.0	24.7 x 9.0	Ceramic LCC			
SF0036BA00628T	36.23	7.96	28	35.1 x 20.6	DIP			
SF0036BA01072T	36.33	6.8	29.5	35.1 x 20.6	DIP			
SF0036BA01967T	36.7	5.75	27	38.7 x 25.7	DIP			
SF0036BA01867T	36.7	5.75	30	38.7 x 25.7	DIP			
SF0036BA01866T	36.75	5.75	29	38.7 x 25.7	DIP			
SF0036BA01033T	36.83	5.82	27.5	35.1 x 20.6	DIP			
SF0038BA01943T	38	6	23	35.1 x 20.6	DIP			
SF0044BA01382T	43.7	5.6	22	38.7 x 25.7	DIP			
SF0043BA02523T	43.75	6	15.0	13.7 x 4.8	SIP			
SF0044BA01860T	43.85	5.35	28	38.7 x 25.7	DIP			
SF0044CD02283T	44	1.3	18.2	27.2 x 12.7	DIP			
SF0044BA02640S	44	3.4	14	13.3 x 6.5	Ceramic LCC			
SF0044BA01979T	44	4.93	27	35.1 x 20.6	DIP			
SF0044BA01470T	44	5.2	28.5	38.7 x 25.7	DIP			
SF0044BA03190S	44	5.4	22.4	24.7 x 9.0	Ceramic LCC			
SF0044BA21930T	44	6	21.5	35.1 x 20.6	DIP			
SF0044BA01930S	44	6	21.5	24.7 x 9.0	Ceramic LCC			
SF0044BA01081T	44	6	28.5	35.1 x 20.6	DIP			
SF0044BA02641S	44	6.5	11.5	13.3 x 6.5	Ceramic LCC			
SF0044BA020413	44	8	25.0	24.7 x 9.0	Ceramic LCC			
SF0044BA019313	44.05	5	25.0	38.7 x 25.7	DIP			
SF0044BA01954T	44.03	10	26.5	38.7 x 25.7	DIP			
	44.1		12.5		Ceramic LCC			
SF0048BA02645S		3.5		13.3 x 6.5				
SF0048BA02455S	48	8	20.8	24.7 x 9.0	Ceramic LCC			
SF0048BA02644S	48	10	13.5	13.3 x 6.5	00.00			
SF0060CN02289T	60	0.63	26.7	35.1 x 20.6	DIP			
SF0060BA03212T	60	1.26	29.8	35.1 x 20.6	DIP			
SF0060CN02290T	60	4.5	31.9	35.1 x 20.6	DIP			
SD0060CN02270T	60	6	31	22.1 x 12.7	DIP			
SF0060BA03213T	60	6.15	27.9	35.1 x 20.6	DIP			
SF0060BA03214T	60	7.8	30.5	35.1 x 20.6	DIP			
SF0060CN02291T	60	7.8	31.5	35.1 x 20.6	DIP			
SF0063CN02271T	63	0.4	13.1	22.1 x 12.7	DIP			
SF0063BA03106S	63	0.55	8.3	19 x 6.5	Ceramic LCC			
SF0070CD03108T	69.99	0.8	17.5	73.2 x 20.0	DIP			
SF0070CD02386S	69.99	1.26	17.0	24.7 x 9.0	Ceramic LCC			
SF0070CD21803T	69.99	1.26	20.2	73.2 x 20.0	DIP			
SF0070CF51541T	70	0.25	16	27.2 x 12.7	DIP			
SF0070CN02353S	70	0.4	11.5	19 x 6.5	Ceramic LCC			











SAW Filter Selection Guide Cont.								
Part Number	Center Frequency (MHz)	Bandwidth (MHz)	Insertion Loss (dB)	Package Size (mm)	Package Type			
SF0070BA13046S	70	0.5	9.0	13.3 x 6.5	Ceramic LCC			
SF0070BA03046S	70	0.5	9.3	13.3 x 6.5	Ceramic LCC			
SF0070CF51542T	70	0.5	20	22.1 x 12.7	DIP			
SF0070CF51543T	70	0.7	18	27.2 x 12.7	DIP			
SF0070CD03096T	70	0.75	18.5	27.2 x 12.7	DIP			
SF0070BA03047S	70	1	7.5	19 x 6.5	Ceramic LCC			
SF0070CF51544T	70	1	21.5	27.2 x 12.7	DIP			
SF0070BA03048S	70	1.5	8.4	19 x 6.5	Ceramic LCC			
SF0070BA13048S	70	1.5	9.2	13.3 x 6.5	Ceramic LCC			
SF0070BA03049S	70	2	7.9	19 x 6.5	Ceramic LCC			
SF0070CF51546T	70	2	24	22.1 x 12.7	DIP			
SF0070BA03050S	70	2.5	9.7	19 x 6.5	Ceramic LCC			
SF0070BA03027T	70	2.5	17	27.2 x 12.7	DIP			
SF0070CF51547T	70	2.5	23	22.1 x 12.7	DIP			
SF0070BA02391S	70	2.8	20.6	13.3 x 6.5	Ceramic LCC			
SF0070BA03051S	70	3	6.3	13.3 x 6.5	Ceramic LCC			
SF0070CF51548T	70	3	25.5	22.1 x 12.7	DIP			
SF0070BA03052S	70	3.5	6.4	13.3 x 6.5	Ceramic LCC			
SF0070CF51549T	70	3.5	24	22.1 x 12.7	DIP			
SF0070CF313491 SF0070MF03053S	70 70	3.5	7.1	13.3 x 6.5	Ceramic LCC			
	70	4						
SF0070BA03053S		-	7.1	13.3 x 6.5	Ceramic LCC DIP			
SF0070CF51550T	70	4	21.5	22.1 x 12.7				
SF0070BA03054S	70	4.5	7.2	13.3 x 6.5	Ceramic LCC			
SF0070CF51551T	70	4.5	23	22.1 x 12.7	DIP			
SF0070BA03055S	70	5	7.3	13.3 x 6.5	Ceramic LCC			
SF0070CF51553T	70	5.5	24	22.1 x 12.7	DIP			
SF0070BA03056S	70	6	8.5	13.3 x 6.5	Ceramic LCC			
SF0070CF51554T	70	6	23.6	22.1 x 12.7	DIP			
SF0070BA03057S	70	7	9.5	13.3 x 6.5	Ceramic LCC			
SF0070CF51556T	70	7	20.3	22.1 x 12.7	DIP			
SF0070BA03028S	70	8	10.5	13.3 x 6.5	Ceramic LCC			
SF0070CF51557T	70	8	22.3	22.1 x 12.7	DIP			
SF0070BA03031S	70	9	11.5	13.3 x 6.5	Ceramic LCC			
SF0070BA03058S	70	10	10.0	13.3 x 6.5	Ceramic LCC			
SF0070BA03089S	70	10	11.2	13.3 x 6.5	Ceramic LCC			
SF0070CF51475T	70	10	25.8	22.1 x 12.7	DIP			
SF0070BA03059S	70	12	11.5	13.3 x 6.5	Ceramic LCC			
SF0070CF51842T	70	12	23.7	22.1 x 12.7	DIP			
SF0070BA03060S	70	14	13.0	13.3 x 6.5	Ceramic LCC			
SF0070BA03061S	70	16	13.0	13.3 x 6.5	Ceramic LCC			
SF0070CF51846T	70	16	24.2	22.1 x 12.7	DIP			
SF0070BA03062S	70	18	13.7	13.3 x 6.5	Ceramic LCC			
SF0070BA03039S	70	20	14.2	13.3 x 6.5	Ceramic LCC			
SF0070CF51848T	70	20	25.2	22.1 x 12.7	DIP			
SF0070BA03063S	70	22	15.0	13.3 x 6.5	Ceramic LCC			
SF0070BA03064S	70	24	15.8	13.3 x 6.5	Ceramic LCC			





SAW Filter Selection Guide Cont.								
Part Number	Center Frequency (MHz)	Bandwidth (MHz)	Insertion Loss (dB)	Package Size (mm)	Package Type			
SF0070BA03065S	70	26	17.2	13.3 x 6.5	Ceramic LCC			
SF0070CF51851T	70	26	22.4	22.1 x 12.7	DIP			
SF0070BA03045S	70	28	18.2	13.3 x 6.5	Ceramic LCC			
SF0070BA03066S	70	30	18.1	13.3 x 6.5	Ceramic LCC			
SF0070CF51853T	70	30	22.5	22.1 x 12.7	DIP			
SF0070CF51854T	70	32	23	22.1 x 12.7	DIP			
SF0070BA02371S	70	34	18.5	13.3 x 6.5	Ceramic LCC			
SF0070CF51855T	70	34	23.1	22.1 x 12.7	DIP			
SF0070BA03042S	70	35	19.5	13.3 x 6.5	Ceramic LCC			
SF0070BA02489S	70	35	24.2	13.3 x 6.5	Ceramic LCC			
SF0070CF51856T	70	36	24.1	22.1 x 12.7	DIP			
SF0070BA03067S	70	40	22.0	13.3 x 6.5	Ceramic LCC			
SF0073BA01983S	72.5	20	16.0	13.3 x 6.5	Ceramic LCC			
SF0073BA02447S	72.8	1	6.5	7.0 x 5.0	Ceramic LCC			
SF0074BA03225S	73.728	4.5	10.8	13.3 x 6.5	Ceramic LCC			
SF0077BA03082S	76.8	14.24	14.2	13.3 x 6.5	Ceramic LCC			
SF0077BA02499S	76.8	20	16.2	13.3 x 6.5	Ceramic LCC			
SF0077BA03000S	76.8	20	16.2	13.3 x 6.5	Ceramic LCC			
SF0077BA03185S	76.8	40	21.4	13.3 x 6.5	Ceramic LCC			
SF0077BA03192S	76.8	40	21.8	13.3 x 6.5	Ceramic LCC			
SF0078BA03002S	77.8	3.84	12.0	13.3 x 6.5	Ceramic LCC			
SF0078BA03111S	77.8	3.84	16.0	13.3 x 6.5	Ceramic LCC			
SF0078BA03112S	77.8	9.24	10.1	13.3 x 6.5	Ceramic LCC			
SF0078BA03113S	77.8	14.24	15.8	13.3 x 6.5	Ceramic LCC			
SF0083BA03199S	82.944	4.5	11.3	13.3 x 6.5	Ceramic LCC			
SF0088BA01993S	87.5	30	16.0	13.3 x 6.5	Ceramic LCC			
SF0088BA02429S	88.5	1.25	19.5	15.9 x 6.5	Ceramic LCC			
SF0088BA02430S	88.5	2.5	22.0	15.9 x 6.5	Ceramic LCC			
SF0088BA02432S	88.5	3.65	23.9	15.9 x 6.5	Ceramic LCC			
SF0092CD02326S	92.5	1.7	18.2	13.3 x 6.5	Ceramic LCC			
SF0096BA02394S	96	4.8	23.5	19 x 6.5	Ceramic LCC			
SF0096BA02438S	96	5	13.5	13.3 x 6.5	Ceramic LCC			
SF0096BA02458S	96	20	11.3	7.0 x 5.0	Ceramic LCC			
SF0096BA03001S	96	20	14.0	13.3 x 6.5	Ceramic LCC			
SF0108BA03228S	107.52	20	13.2	13.3 x 6.5	Ceramic LCC			
SF0108BA03004S	107.6	3.84	13.5	13.3 x 6.5	Ceramic LCC			
SF0111BA02639S	110.592	1.44	8.6	7.0 x 5.0	Ceramic LCC			
SF0115CD02260T	115	1	17.2	22.1 x 12.7	DIP			
SF0115CD01490T	115	1.4	23.5	25.0 x 13.0	DIP			
SF0115BA03227S	115.2	3.84	9.8	7.0 x 5.0	Ceramic LCC			
SF0115BA03088S	115.25	6	18.9	19 x 6.5	Ceramic LCC			
SF0120BA03167S	120	42	14.7	7.0 x 5.0	Ceramic LCC			
SF0126BA03086S	126	32	11.5	9.1 x 7.1	Ceramic LCC			
SF0127CN02333S	127.5	20	19.8	24.7 x 9.0	Ceramic LCC			
SF0130BA03030T	130	9	27	22.1 x 12.7	DIP			
SF0130BA02247T	130	18	26.5	22.1 x 12.7	DIP			











SAW Filter Selection Guide Cont.								
Part Number	Center Frequency (MHz)	Bandwidth (MHz)	Insertion Loss (dB)	Package Size (mm)	Package Type			
SF0137BA02305S	137.5	1	11.2	19 x 6.5	Ceramic LCC			
SF0140CF51900T	140	0.25	19.5	27.2 x 12.7	DIP			
SF0140CF51902T	140	0.75	20.7	27.2 x 12.7	DIP			
SF0140CF51904T	140	1.5	23.5	27.2 x 12.7	DIP			
SF0140CF51905T	140	2	22	22.1 x 12.7	DIP			
SF0140BA02457S	140	2.2	12.0	13.3 x 6.5	Ceramic LCC			
SF0140BA03147S	140	2.6	11.7	13.3 x 6.5	Ceramic LCC			
SF0140CF51907T	140	3	24.2	22.1 x 12.7	DIP			
SF0140BA03069S	140	4	7.2	13.3 x 6.5	Ceramic LCC			
SF0140BA02450S	140	4	9.8	13.3 x 6.5	Ceramic LCC			
SF0140BA03068S	140	4	12.0	13.3 x 6.5	Ceramic LCC			
SF0140BA02433T	140	4.4	19.9	27.2 x 12.7	DIP			
SF0140BA02359T	140	4.7	22.5	22.1 x 12.7	DIP			
SF0140BA02449S	140	5	12.0	13.3 x 6.5	Ceramic LCC			
SF0140BA02486S	140	5	20.5	24.7 x 9.0	Ceramic LCC			
SF0140CF51913T	140	6	24	22.1 x 12.7	DIP			
SF0140CF51915T	140	7	24	22.1 x 12.7	DIP			
SF0140CF51917T	140	8	21.5	22.1 x 12.7	DIP			
SF0140CF51919T	140	9	21.4	22.1 x 12.7	DIP			
SF0140BA03173S	140	9.3	12.5	13.3 x 6.5	Ceramic LCC			
SF0140BA03175S	140	9.3	12.5	13.3 x 6.5	Ceramic LCC			
SF0140CD03085T	140	9.37	25.3	27.2 x 12.7	DIP			
SF0140BA03107S	140	10	8.3	13.3 x 6.5	Ceramic LCC			
SF0140BA03070S	140	10	10.2	13.3 x 6.5	Ceramic LCC			
SF0140CF51921T	140	10	22	22.1 x 12.7	DIP			
SF0140BA02487S	140	10	22.4	24.7 x 9.0	Ceramic LCC			
SF0140BA024075	140	12	7.3	13.3 x 6.5	Ceramic LCC			
SF0140BA031133	140	12	10.4	13.3 x 6.5	Ceramic LCC			
SF0140BA030713	140	14	8.4	13.3 x 6.5	Ceramic LCC			
SF0140CF51925T	140	14	21	22.1 x 12.7	DIP			
SF0140BA02434S	140	14.4	19.8	24.7 x 9.0	Ceramic LCC			
SF0140BA024343	140	14.5	20.0	13.3 x 6.5	Ceramic LCC			
SF0140BA023703	140	16	8.3	13.3 x 6.5	Ceramic LCC			
		16		13.3 x 6.5	Ceramic LCC			
SF0140BA03072S	140		9.6		DIP			
SF0140CF51927T SF0140BA03073S	140 140	16	22	22.1 x 12.7				
	140	18 19.3	10.0	13.3 x 6.5 13.3 x 6.5	Ceramic LCC Ceramic LCC			
SF0140BA02167S			16.0					
SF0140BA01992S	140	20	12.7	13.3 x 6.5	Ceramic LCC			
SF0140BA02360T	140	20	24.2	22.1 x 12.7	Ceramic LCC			
SF0140BA01990S	140	24	11.5	9.1 x 7.1	Ceramic LCC			
SF0140CF51933T	140	24	24	22.1 x 12.7	DIP			
SF0140CF51935T	140	28	24.8	22.1 x 12.7	DIP			
SF0140BA03074S	140	32	11.8	13.3 x 6.5	Ceramic LCC			
SF0140CF51937T	140	32	24	22.1 x 12.7	DIP			
SF0140BA03008T	140	32	24.5	13.3 x 6.5	Ceramic LCC			











SAW Filter Selection Guide Cont.								
Part Number	Center Frequency (MHz)	Bandwidth (MHz)	Insertion Loss (dB)	Package Size (mm)	Package Type			
SF0140BA01969T	140	41.5	23.5	22.1 x 12.7	DIP			
SF0140CF51943T	140	44	23.5	22.1 x 12.7	DIP			
SF0140BA03010T	140	64	28.5	22.1 x 12.7	DIP			
SF0140BA02393S	140	72	22.5	13.3 x 6.5	Ceramic LCC			
SF0141CD11968S	141	1.05	11.8	19 x 6.5	Ceramic LCC			
SF0141CD03092S	141	1.25	11.7	19 x 6.5	Ceramic LCC			
SF0147BA02468S	147	8	3.2	9.1 x 7.1	Ceramic LCC			
SF0150BA03095S	150	5.7	19.3	13.3 x 6.5	Ceramic LCC			
SF0154BA03191S	153.6	20	8.8	7.0 x 5.0	Ceramic LCC			
SF0156BA02421S	156	9.4	20.6	13.3 x 6.5	Ceramic LCC			
SF0156BA02422S	156	10	20.2	13.3 x 6.5	Ceramic LCC			
SF0160CD02254T	160	4	23.3	22.1 x 12.7	DIP			
SF0160BA02299S	160	9.5	19.0	13.3 x 6.5	Ceramic LCC			
SF0160BA02329T	160	10	21.3	22.1 x 12.7	DIP			
SF0160BA01961S	160	30	12.2	13.3 x 6.5	Ceramic LCC			
SF0167CD02292T	167.1	1.05	18.2	73.2 x 20.0	DIP			
SF0169BA03169S	168.5	20	9.2	5.0 x 5.0	Ceramic LCC			
SF0172CD03076S	172.8	9	11.0	7.0 x 5.0	Ceramic LCC			
SF0185BA02302S	185.76	4.5	25.0	9.1 x 7.1	Ceramic LCC			
SF0190CD01937S	190	4	11.0	13.3 x 6.5	Ceramic LCC			
SF0190BA03154S	190	8	12.9	13.3 x 6.5	Ceramic LCC			
SF0199CD02382S	199	0.2	7.0	9.1 x 7.1	Ceramic LCC			
SF0239CD03100S	238.5	10	11.5	7.0 x 5.0	Ceramic LCC			
SF0240CD21956S	240	1.1	14.0	19 x 6.5	Ceramic LCC			
SF0240CD03109S	240	1.23	12.7	24.7 x 9.0	Ceramic LCC			
SF0240BA03142S	240	1.55	17.2	13.3 x 6.5	Ceramic LCC			
SF0240BA03143S	240	4.8	15.5	13.3 x 6.5	Ceramic LCC			
SF0240BA03144S	240	5.7	17.1	13.3 x 6.5	Ceramic LCC			
SF0240BA03145S	240	6.7	17.9	13.3 x 6.5	Ceramic LCC			
SF0240BA03146S	240	7.6	18.6	13.3 x 6.5	Ceramic LCC			
SF0240BA01987S	240	14	7.7	7.0 x 5.0	Ceramic LCC			
SF0242BA03188S	242	1.55	17.5	13.3 x 6.5	Ceramic LCC			
SF0244CN03098S	243.85	0.3	3.8	11.4 x 3.8	Ceramic LCC			
SF0246BA02631S	246	0.2	5.4	7.0 x 5.0	Ceramic LCC			
SF0250BA03189S	249.6	5	8.6	9.1 x 4.8	Ceramic LCC			
SF0250BA03223S	249.6	10	10.8	9.1 x 4.8	Ceramic LCC			
SF0250BA02425S	250	80	19.4	5.0 x 5.0	Ceramic LCC			
SF0256BA03148S	256	80	20.8	5.0 x 5.0	Ceramic LCC			
SF0258BA02488S	257.5	35	21.4	13.3 x 6.5	Ceramic LCC			
SF0266CN02358S	266.66	0.27	6.2	7.0 x 5.0	Ceramic LCC			
SF0280BA01984S	280	17	8.6	5.0 x 5.0	Ceramic LCC			
SF0300BA01973S	300	3.2	15.0	13.3 x 6.5	Ceramic LCC			
SF0456BA02445S	456	3.7	9.0	7.0 x 5.0	Ceramic LCC			
SF0464BA02647S	464	5.68	15.5	7.0 x 5.0	Ceramic LCC			
SF0465BA02509S	465	6	3.5	3.8 x 3.8	Ceramic LCC			

APITech SAW Filters 2020 10 <u>apitech.com</u>











Custom Solutions

Whether it is a custom SAW Filter, or an integrated solution involving our SAW Oscillator, BAW Filter or Delay Line technologies, APITech engineers specialize in solutions which meet customer specifications and exceed their expectations.

Application Engineering

Customer Care is pinnacle to award winning customer service. Our team of dedicated application engineers are here to address all your customized SAW filter questions and needs.

Web Based Tools

To make it easier for customers to relay their specifications to an APITech applications engineer, our web based tools give customers the ability to transfer their unique requirements and receive a response the next business day.

Engineering Custom Solutions

Our team of experienced RF engineers customize highperformance SAW filter solutions to meet even the most challenging requirements. Using sophisticated software design tools, our engineers can quickly respond to a customer's unique requirements with both simulations and package suggestions.

Prototyping for Custom SAW Filters

APITech's engineers simulate new custom designs then construct prototypes of the proposed filter, optimizing certain characteristics while reducing lead time.

SAW Filter Selection Guide Cont.								
Part Number	Center Frequency (MHz)	Bandwidth (MHz)	Insertion Loss (dB)	Package Size (mm)	Package Type			
SF0480BA02643S	480	12	15.3	7.0 x 5.0	Ceramic LCC			
SF0480CF01977S	480	70	24.0	9.1 x 7.1	Ceramic LCC			
SF0500BA03232S	500	1	11.0	9.1 x 7.1	Ceramic LCC			
SF0546BA03234S	546	70	23.8	9.1 x 7.1	Ceramic LCC			
SF0550BA01964S	549.5	1	8.6	9.1 x 7.1	Ceramic LCC			
SF0550BA03156S	550	26	4.3	3.8 x 3.8	Ceramic LCC			
SF0570BA03233S	570	17	18.7	7.0 x 5.0	Ceramic LCC			
SF0576BA03159S	576	26	4.1	3.8 x 3.8	Ceramic LCC			
SF0600BA03183S	600	80	22.0	5.0 x 5.0	Ceramic LCC			
SF0601BA03160S	601	26	4.2	3.8 x 3.8	Ceramic LCC			
SF0627BA03161S	627	26	4.2	3.8 x 3.8	Ceramic LCC			
SF0653BA03162S	653	26	4.2	3.8 x 3.8	Ceramic LCC			
SF0678BA03157S	678	26	4.0	3.8 x 3.8	Ceramic LCC			
SD0696BA03217S	696.42	1.4	6.9	7.0 x 5.0	Ceramic LCC			
SF0704BA03163S	704	26	4.0	3.8 x 3.8	Ceramic LCC			
SF0730BA03164S	730	26	4.0	3.8 x 3.8	Ceramic LCC			
SF0755BA03158S	755	26	4.1	3.8 x 3.8	Ceramic LCC			
SF0836BA02527S	836.5	25	2.1	3.0 x 3.0	Ceramic LCC			
SF0836BA02513S	836.5	35	2.5	3.0 x 3.0	Ceramic LCC			
SF0850DL01825T	850	80	24	22.1 x 12.7	DIP			
SF0864BA02510S	864	3	2.8	3.8 x 3.8	Ceramic LCC			













SAW Filter Selection Guide Cont.									
Part Number	Center Frequency (MHz)	Bandwidth (MHz)	Insertion Loss (dB)	Package Size (mm)	Package Type				
SF0864BA02511S	864	3	4.0	3.0 x 3.0	Ceramic LCC				
SF0866BA02621S	866	19	2.7	3.0 x 3.0	Ceramic LCC				
SF0868BA02655S	868	1.6	3.4	3.8 x 3.8	Ceramic LCC				
SF0868BA02512S	868	12	3.8	3.8 x 3.8	Ceramic LCC				
SF0869BA02618S	869	2	3	3.0 x 3.0	Ceramic LCC				
SF0869BA02503S	869	2	3.0	3.8 x 3.8	Ceramic LCC				
SF0869BA02656S	869	6	5.9	3.0 x 3.0	Ceramic LCC				
SF0869BA02588S	869	11	2.8	3.0 x 3.0	Ceramic LCC				
SF0869BA02504S	869	12	3.0	3.0 x 3.0	Ceramic LCC				
SF0869BA02630S	869	12.5	2.6	3.8 x 3.8	Ceramic LCC				
SF0881DL02211S	881.5	25	21.2	13.3 x 6.5	Ceramic LCC				
SF0881BA02514S	881.5	33	3.0	3.0 x 3.0	Ceramic LCC				
SF0898BA02546S	897.5	40	2.1	3.0 x 3.0	Ceramic LCC				
SF0903BA02593S	902.5	25	2.9	3.0 x 3.0	Ceramic LCC				
SF0915BA02620S	914.5	16	2.8	3.8 x 3.8	Ceramic LCC				
SF0915BA02531S	915	26	2.2	2.5 x 2.0	Ceramic LCC				
SF0915BA02502S	915	26	2.8	3.0 x 3.0	Ceramic LCC				
SF0915BA02501S	915	37	2.8	3.8 x 3.8	Ceramic LCC				
SF0915BA03171S	915.3	21.8	2.8	3.8 x 3.8	Ceramic LCC				
SF0943BA02541S	942.5	35	2.8	3.0 x 3.0	Ceramic LCC				
SF0943BA02515S	942.5	35	3.8	3.0 x 3.0	Ceramic LCC				
SF0948BA02589S	947.5	25	2.4	3.0 x 3.0	Ceramic LCC				
SF0948BA02516S	947.5	25	2.8	3.0 x 3.0	Ceramic LCC				
SF0948BA03155S	948	8	3.1	3.8 x 3.8	Ceramic LCC				
SF1216BA02526S	1216	8	3.8	3.0 x 3.0	Ceramic LCC				
SF1220BA02539S	1220	3.4	3.4	3.0 x 3.0	Ceramic LCC				
SF1220BA02521S	1220	8	4.6	3.8 x 3.8	Ceramic LCC				
SF1500BA03201S	1500	6	3.9	3.8 x 3.8	Ceramic LCC				
SF1575BA02505S	1575	2.4	1.3	3.0 x 3.0	Ceramic LCC				
SF1575DL03104S	1575	20	19.3	5.0 x 5.0	Ceramic LCC				
SF1575BA02506S	1575.4	55	1.5	2.5 x 2.0	Ceramic LCC				
SF1575BA02634S	1575.42	35	1.7	1.4 X 1.1	Ceramic LCC				
SF1575BA02532S	1575.42	35	2.7	2.5 x 2.0	Ceramic LCC				
SF1575BA02627S	1575.42	43	1.2	1.4 x 1.1	Ceramic LCC				
SF1575BA02534S	1575.42	50	1.5	2.0 X 1.6	Ceramic LCC				
SF1843BA02675S	1842.5	75 75	2.2	3.0 x 3.0	Ceramic LCC				
SF1843BA02590S	1842.5	75	2.2	3.0 x 3.0	Ceramic LCC				
SF1843BA02598S	1842.5	75	2.2	3.0 x 3.0	Ceramic LCC				
SF1843BA02542S	1842.5	75 60	2.9	2.5 x 2.0	Ceramic LCC				
SF1880BA02524S	1880	60	2.45	3.0 x 3.0	Ceramic LCC				
SF1960BA02525S	1960	60	2.3	3.0 x 3.0	Ceramic LCC				
SF1960BA03204S	1960	60	39.7	3.0 x 3.0	Ceramic LCC				
SF2133BA02661S	2132.5	45 60	2.4	3.0 x 3.0	Ceramic LCC				
SF2140BA02540S	2140		2.4	2.5 x 2.0	Ceramic LCC				
SF2442BA02648S	2441.8	120.5	2.1	3.0 x 3.0	Ceramic LCC				











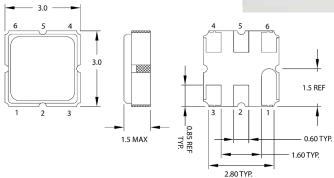


APITech, a leader in SAW filter technology, maintains that role by providing cutting edge SAW filters to commercial markets including:

- GPS • BTS
- ISM • WLAN
- VSB • DECT
- WIMax
 CDMA

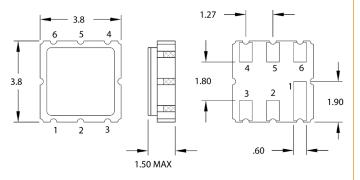
3 X 3 mm **Ceramic LLC Surface Mount**





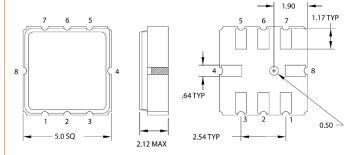
3.8 X 3.8 mm **Ceramic LLC Surface Mount**





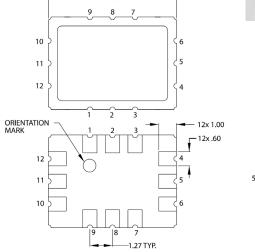
5 X 5 mm **Ceramic LLC Surface Mount**

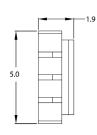




7 X 5 mm **Ceramic LLC Surface Mount**





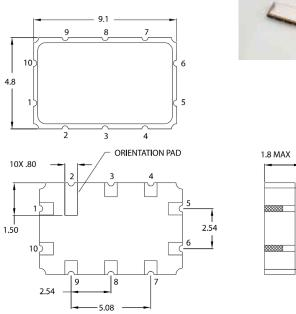


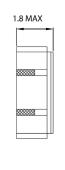






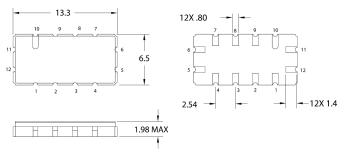
9.1 X 4.8 mm **Ceramic LLC Surface Mount**



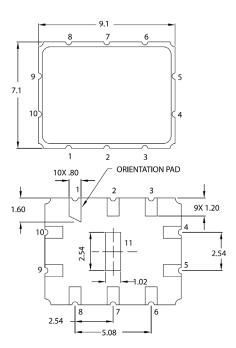


13.3 X 6.5 mm **Ceramic LLC Surface Mount**

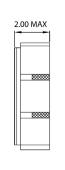




9.1 X 7.1 mm **Ceramic LLC Surface Mount**

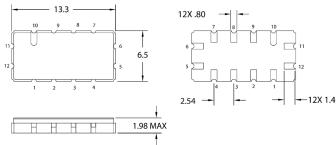






19 X 6.5 mm **Ceramic LLC Surface Mount**







apitech.com APITech SAW Filters 2020 14





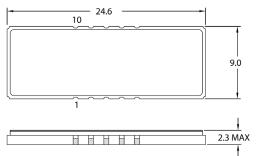


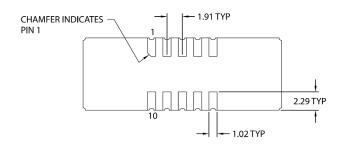


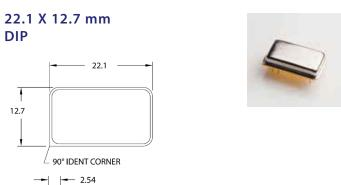


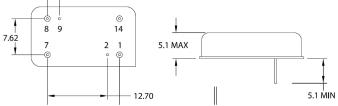






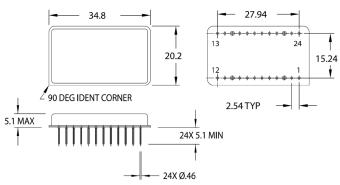


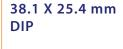




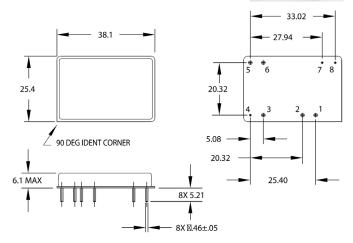
34.8 X 20.2 mm DIP











Popular Package Outlines

Please see individual datasheet for pin-out configuration.

All dimensions are in mm.





Design & Development Process



Knowledgeable Customer Service Professionals

Teamwork takes center stage with our business philosophy. Every territory teams up an outside an regional manager and with an inside sales associate. Together, their job is to provide timely quotations, order status and any special requests during and after the sale of the product.



Talented Engineers

The core of our business is designing SAW Filter solutions for our microwave customers. With a staff of talented SAW filter engineers at your service it is no wonder the, RF industry's engineers turn to APITech for their high performance SAW filter requirements.



Rapid Prototyping

APITech engineers simulate new designs then construct prototypes of the proposed filter, optimizing certain characteristics while reducing lead time. State-of-the-art tools such as, Cadence Allegro, SolidWorks, AutoCAD, and our own proprietary in-house software guide the decision making processes.



State-of-the-Art Production

- · Class 100 Clean Rooms
- Critical Dimension tolerances to +/- 0.05 μm
- Stepper Lithography line widths to 0.35 μm
- 8,000 SAW die per hour throughput rates



Quality Assurance

- Product screening and qualification to test methods of MIL-STD-883
- ISO 9001 and AS9100 Registered
- Screening available to the test methods of MIL-STD-883, MIL-STD-202, and MIL-STD-810
- APITech performs 100% on-wafer probe testing for every SAW die
- This extra step provides superior yield rates and eliminates time wasting re-work effort


Design Resources

www.apitech.com

APITechs' website features complete information on all standard products with updated versions of more than 900 product datasheets. APITech's customers enjoy FREE engineering tools, tours, application notes, white papers, and the ability to create a custom designed product per individual specifications.

Cascade Design Suite

With over 750 datasheets on APITechs' Amplifiers, Mixers, Oscillators & Control Prod-ucts, this CD also offers the industry's best manufacturer's cross reference. The System Simulator lets you optimize your design by viewing an individual component's contribution to overall system performance. You can also quickly evaluate tradeoffs in component selection and their impact on system performance (e.g. Gain, Noise, P1dB, IP3, Dynamic Range, etc.)

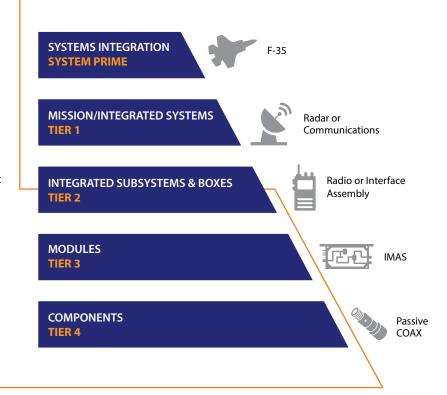




Who We Are



APITech provides rugged, reliable, and efficient subsystems, assemblies, and components for use in the most mission critical defense and military applications, supporting government programs throughout the world. With diverse program experience and preferred supplier status with some of the industry's top premier contractors, our precision-engineered MIL-grade products are ideal for applications where uncompromised reliability and uninterrupted performance is required. APITech is the Electromagnetic Spectrum Innovator at Tier 2.5-4 in the supply chain.



The Electromagnetic Spectrum Innovator

APITech is an innovative designer and manufacturer of high performance systems, subsystems, assemblies and components for technically demanding RF, microwave, millimeterwave, electromagnetic, power, and security applications. A high reliability technology pioneer with over 70 over 70 years of heritage, APITech's products are used by global defense, industrial, and commercial customers in applications spanning radar, electronic warfare, unmanned systems, missile defense, harsh environments, space, communications, medical, test and instrumentation, and more.

